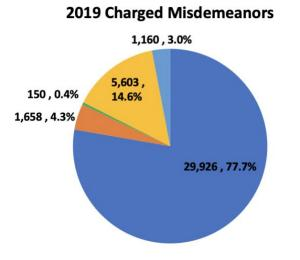
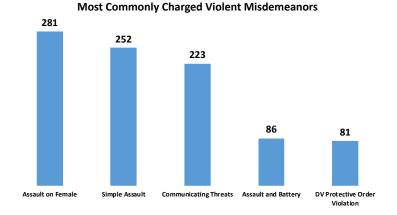
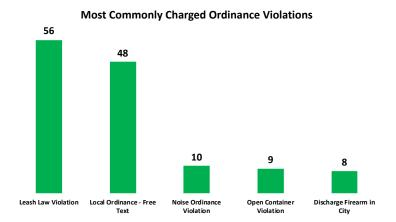
**77.7%** of Cabarrus County misdemeanor charges were for nonviolent and non-DWI related traffic offenses, **14.6%** were for other nonviolent offenses, **4.3%** were for DWI and related offenses, **3.0%** were for violent offenses, and **0.4%** were for nonviolent ordinance violations.

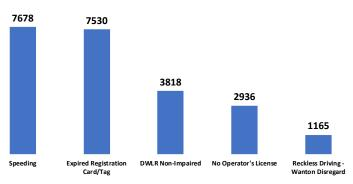


- Nonviolent, Non-DWI Related Traffic Misdemeanor Charges
- DWI & Related Misdemeanor Charges
- Nonviolent Ordinance Violation Misdemeanor Charges
- Other Nonviolent Misdemeanor Charges
- Violent Misdemeanor Charges

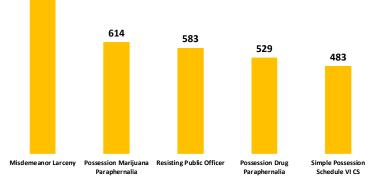


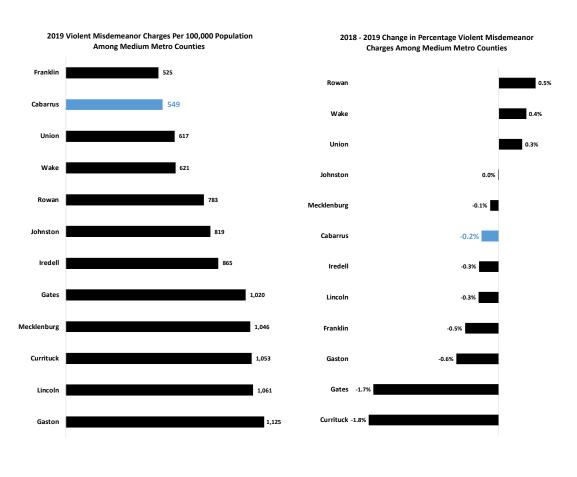


Most Commonly Charged Non-DWI Related Traffic Misdemeanors



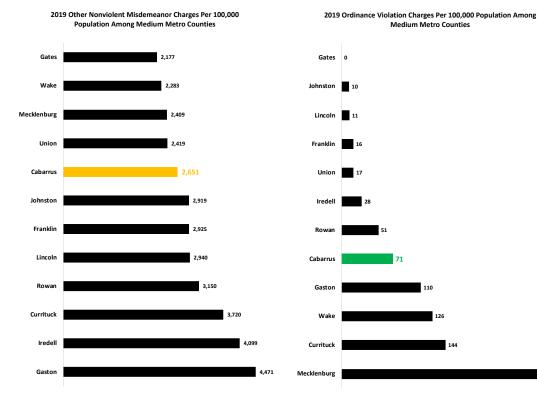
Most Commonly Charged Other Nonviolent Misdemeanors 855





Among large central and large fringe metro counties<sup>1,2</sup>, Cabarrus County had the second lowest number of violent misdemeanor charges per 100,000 residents in 2019 at 549. Between 2018 and 2019, Cabarrus County had the seventh largest decrease in violent misdemeanor charges among medium metro counties at 0.2 percentage points.

Among large central and large fringe metro counties<sup>1,2</sup>, Cabarrus County had the fifth lowest number of other nonviolent misdemeanor charges per 100,000 residents in 2019 at 2,651. Cabarrus County had the fifth highest number of ordinance violation charges per 100,000 residents in 2019 at



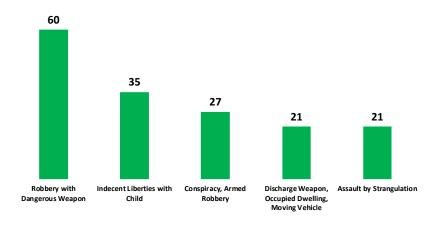
## 71.

<sup>1</sup> Large central metro counties are defined by the National Center for Health Statistics as counties in metropolitan statistical areas (MSAs) with populations of 1 million or more that meet one of three criteria: (1) contain the entire population of the largest principal city in the MSA, (2) are completely contained within the largest principal city of the MSA, or (3) contain at least 250,000 residents of any of the MSA's principal cities.

<sup>2</sup> Large fringe metro counties are those counties in MSAAs of 1 million or more that do not meet one of the three listed requirements.

SCHOOL OF GOVERNMENT Criminal Justice Innovation Lab

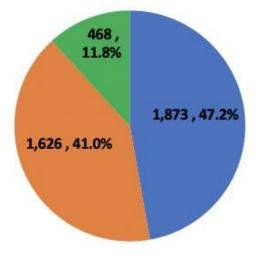
**11.8%** of Cabarrus County felony charges were for violent felonies, **41.0%** were for nonviolent drug felonies, and **47.2%** were for other nonviolent felonies.



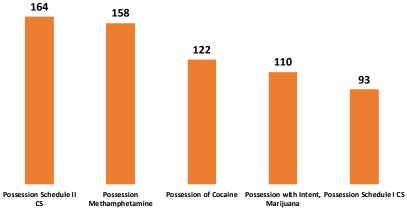
**Most Commonly Charged Violent Felonies** 

**DUNC** 

## 2019 Charged Felonies

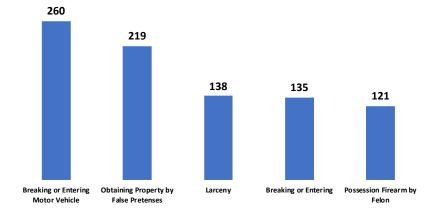


Most Commonly Charged Drug Felonies



- Nonviolent Felonies, Other
- Nonviolent Drug Felonies
- Violent Felonies

Most Commonly Charged Other Nonviolent Felonies



Among large central metro counties<sup>1</sup> and large fringe metro counties<sup>2</sup>, Cabarrus County had the lowest number of violent felony charges per 100,000 residents in 2019 at **221**. Between 2018 and 2019, Cabarrus County had the second largest decrease in violent felony charges at **.9** percentage points.



<sup>1</sup> Large central metro counties are defined by the National Center for Health Statistics as counties in metropolitan statistical areas (MSAs) with populations of 1 million or more that meet one of three criteria: (1) contain the entire population of the largest principal city in the MSA, (2) are completely contained within the largest principal city of the MSA, or (3) contain at least 250,000 residents of any of the MSA's principal cities.

<sup>2</sup> Large fringe metro counties are those counties in MSAAs of 1 million or more that do not meet one of the three listed requirements.